









reddot award 2018 winner

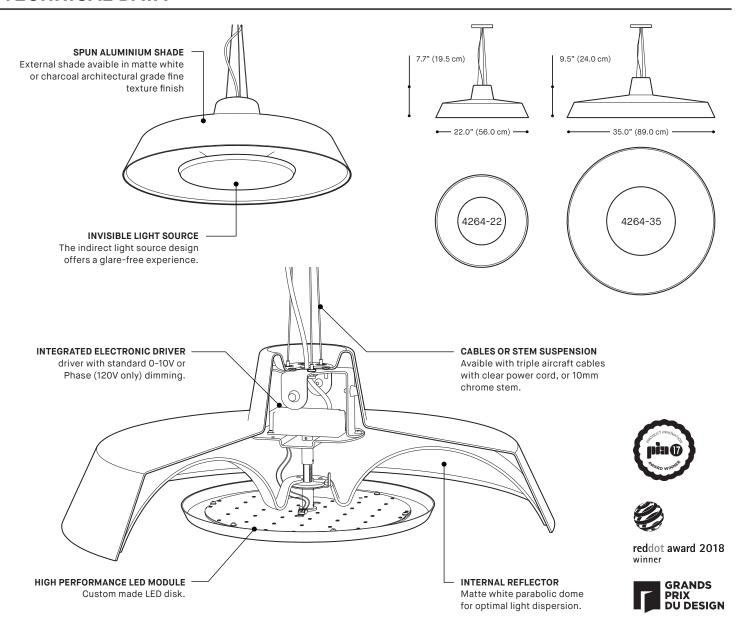








TECHNICAL DATA

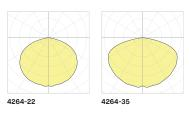


PRODUCT SPECIFICATION	4264-22	4264-35
PERFORMANCE		
SYSTEM WATTAGE DELIVERED LUMENS (4000K) EFFICACY	25 W 1130 LM 45 LM/W	55 W 2556 LM 46 LM/W
OTHER INFORMATION		
LUMINAIRE'S WEIGHT	ON REQUEST	ON REQUEST

EFFICACY MULTIPLIERS

CRI	CCT	FACTOR
+08	4000K	1.00
80+	3500K	0.98
+08	3000K	0.94
+08	2700K	0.91
90+	4000K	0.88
90+	3500K	0.85
90+	3000K	0.81
90+	2700K	0.77

LIGHT DISTRIBUTION












FLYNN 4264







FINISH FINI

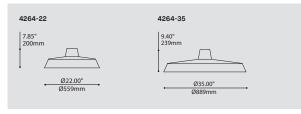




WHE

MOUNTING OPTIONS OPTIONS DE MONTAGE





ORDERING SPECIFICATION SPÉCIFICATION DE COMMANDE

FLYNN 22" 4264-22 4264-35 FLYNN 35"

LIGHT SOURCE SOURCE LUMINEUSE

4264-22

LED.20 20W, LED

4264-35

LED.43

COLOR TEMPERATURE TEMPÉRATURE DE COULEUR

27* 2700K 30 3000K 35 3500K 40 4000K

*LONGER LEAD TIME MAY APPLY, PLEASE CONTACT YOUR EUREKA REPRESENTATIVE

COLOR RENDERING INDEX (CRI) INDICE DE RENDU DE COULEUR (IRC)

90*

90+ CRI

*LONGER LEAD TIME MAY APPLY, PLEASE CONTACT YOUR EUREKA REPRESENTATIVE

VOLTAGE VOLTAGE 120V 120 VOLT

277V

277 VOLT DIMMING OPTION OPTION DE GRADATION

0-10V DIMMING (120V-277V) DP PHASE DIMMING (120V ONLY)

LED DIMMING DRIVER IS STANDARD IN THIS PRODUCT, PLEASE SPECIFY YOUR DIMMING TYPE

ST10* 3/8" (10MM) STEM, NOT FIELD ADJUSTABLE

AIRCRAFT MOUNTING & CLEAR CABLE, FIELD ADJUSTABLE AC

* STEM FINISH SAME AS EXTERIOR FINISH

STEM OR CABLE LENGTH LONGUEUR DE TIGE OU CÂBLE

36 36" STEM (STD LENGTH)

60" AIRCRAFT CABLE (STD LENGTH) 60 CUSTOM STEM LENGTH (PLEASE SPECIFY)

** CUSTOM AIRCRAFT CABLE LENGTH (PLEASE SPECIFY)

FOR OVERALL LENGTH, PLEASE CONTACT YOUR EUREKA REPRESENTATIVE

MOUNTING MONTAGE

ROUND CANOPY / PAVILLON ROND FOR LED: 0.50" CANOPY (2471C)

CANOPY FINISH FINI PAVILLON

WHITE FINE TEXTURE ANTE ANTHRACITE FINE TEXTURE

EXTERIOR SHADE FINISH FINI ABAT-JOUR EXTÉRIEUR

WHITE FINE TEXTURE WHE ANTHRACITE FINE TEXTURE

ANTE

INTERIOR SHADE FINISH FINI ABAT-JOUR INTÉRIEUR

WН WHITE

PRODUCT CHARACTERISTICS CARACTÉRISTIQUES DU PRODUIT









DESIGN: Under this large size shade with straight, imposing lines, hides a reflector with soft curves

and a generous personality. A concealed LED light source underneath the fixture projects

a soft and seductive indirect light.

INSTALLATION: Available on a stem or with an easy-to-install triple aircraft cable configuration. LIGHT SOURCE: Custom LED light engine with integrated driver with standard phase or 0-10V $\,$

dimming capability.

STRUCTURE: Custom design spun aluminum shade available in 22" or 35" diameter, with white

or anthracite architectural grade fine texture finishes.

REFLECTOR: Thermoformed acrylic with matte white frosted finish for optimal light diffusion.

CERTIFIED:



CODE



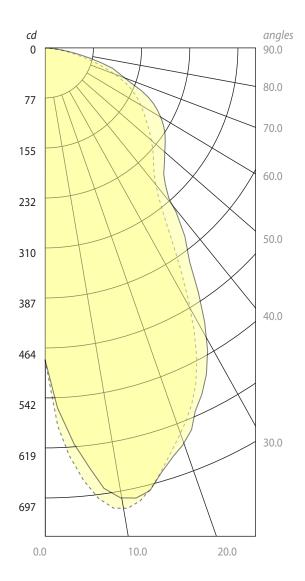


4264-22

CCT (K):	4000
Delivered Lumens (lm):	834
System wattage (W)*:	24.8
Distribution:	Direct
Delivered Efficacy (lm/W):	33.63
Photometric type	C

Luminous dimensions

Luminous shape:	Rectangle
Units:	in (mm)
0-180 Axis:	19.685 (500.0)
90-270 Axis:	19.685 (500.0)
Height:	3.937 (100.0)



4264-35

CCT (K):	4000
Delivered Lumens (lm):	1925
System wattage (W)*:	54.2
Distribution:	Direct
Delivered Efficacy (lm/W):	35.51
Photometric type	C

Luminous dimensions

Rectangle
in (mm)
35.433 (900.0)
35.433 (900.0)
3.937 (100.0)

